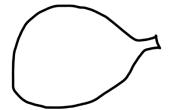
## **Part 1: Pressure Differences Create Winds**

1. The picture on the right shows an inflated balloon. Label the air in and around the balloon to show where the air pressure is higher (H) and where it is lower (L).



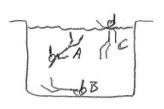
- 2. Use an arrow to show how the air will move when the valve (hole) of the balloon is allowed to open.
- 3. Another name for moving air is \_\_\_\_\_\_.
- 4. On the Earth, air moves because of differences in pressure. Does air move from low pressure to high pressure or from high pressure to low pressure?
- 5. Restate the information from above. Explain what causes wind, and explain what determines the direction of wind.

6. The diagram below shows areas of high pressure and low pressure. See if you can determine which person experiences a wind blowing <u>from</u> the left? Draw the winds that will be created by the pressure differences.



## Part 2: Atmospheric Air Pressure (pressure in the air around us)

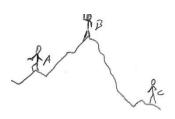
7. In the first picture on the right, which swimmer is experiencing the strongest water pressure?



8. What causes the water pressure you feel when you dive?

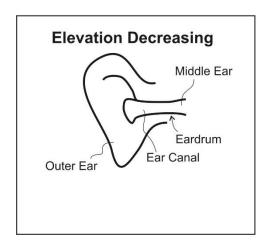
Λ	Does air have we	.: -1-49 E1-:	1 1
9	Does air nave we	noni/ Exhiain	now you know

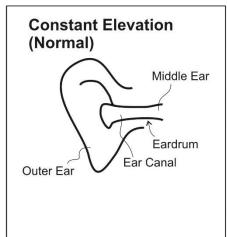
- 10. Just to prove that air has weight, an empty balloon has a mass of \_\_\_\_\_ g. An inflated balloon has a mass of \_\_\_\_ g.
- 11. The picture on the right shows three mountain climbers. Who is experiencing the greatest air pressure?

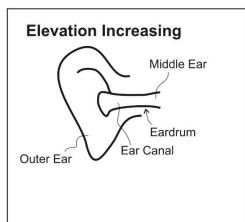


12. Explain why that person feels more air pressure.

13. Show/explain why our ear drums hurt when we rapidly descend or rise to different elevations.







14. We are close to sea level. At sea level, the weight of the air above us creates an average air pressure of


\_\_\_\_ psi

15. "psi" stands for \_\_\_\_\_

16. Explain/show why a suction cup sticks to a glass surface and why a ball does not.

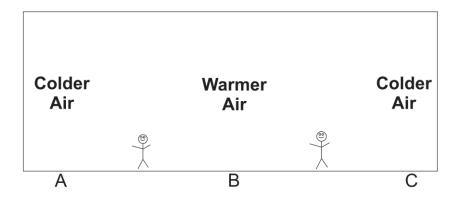


17. What happens if you fill a jar with water, cover it with a laminated card, and then turn the jar upside down? Explain why.



## Part 3: Winds Caused by Temperature Differences

- 18. Quick review... what causes atmospheric air pressure (pressure in the air around us)?
- 19-22. After your experience with plate tectonics, you should be able to draw the air currents that will form in the diagram below. But now we will figure out convection currents and winds using different reasoning.
- 19. Label each air mass "heavy" or "light."
- 20. Use the weight of the air to determine the amount of pressure beneath each air mass. Label each region below an air mass with either an H (high pressure) or an L (low pressure).
- 21. Use arrows to draw the winds that will be produced by these pressure differences.
- 22. Now use your knowledge of currents to fill in the rest of the currents in the diagram.



## **Part 4: Buoyancy Is Caused by Pressure Differences**

23. A helium balloon floats upward. Show and explain how it "knows" which way to go.



24. The upward force of pressure (that makes some things float) is called

\_\_\_\_\_-

25. Does everything around us experience buoyancy? \_\_\_\_\_

26. Why don't most things float?

27. Explain why denser things sink and less dense things float.